
splicing yarn ends




them at different points,

and tease out the fibres


about 1 inch/2cm apart,









5.
pull
yarn A
back out
of yarn B
leaving the
feathered
end of
yarn A
between
plies of
yarn B







© Kieran Foley 2014